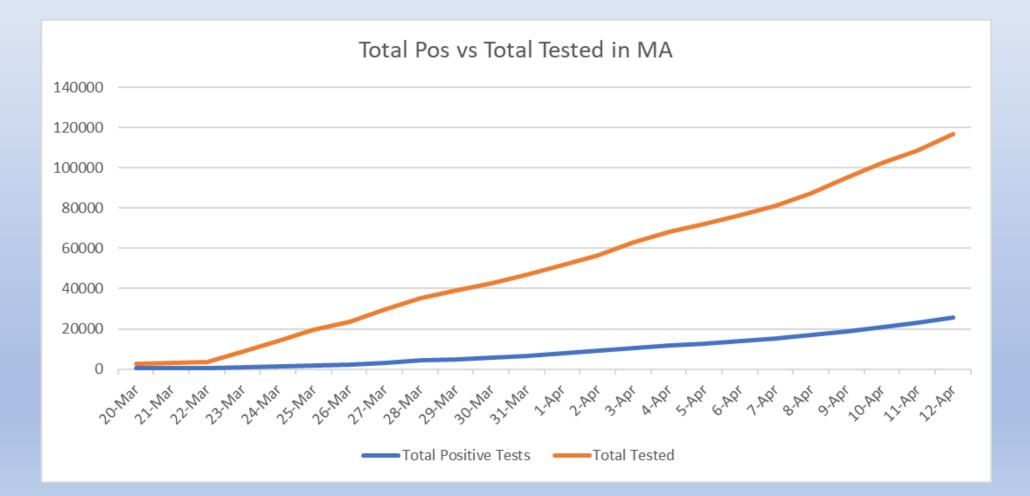
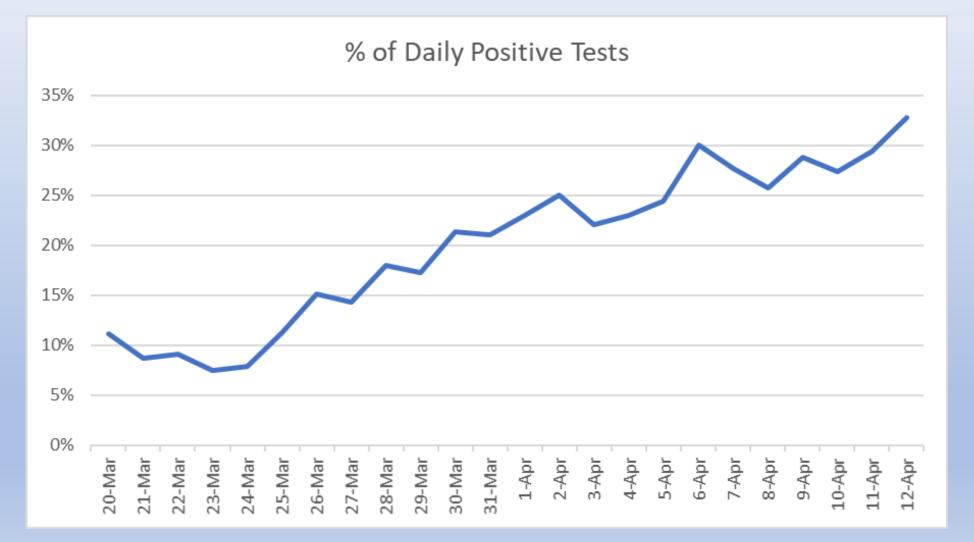
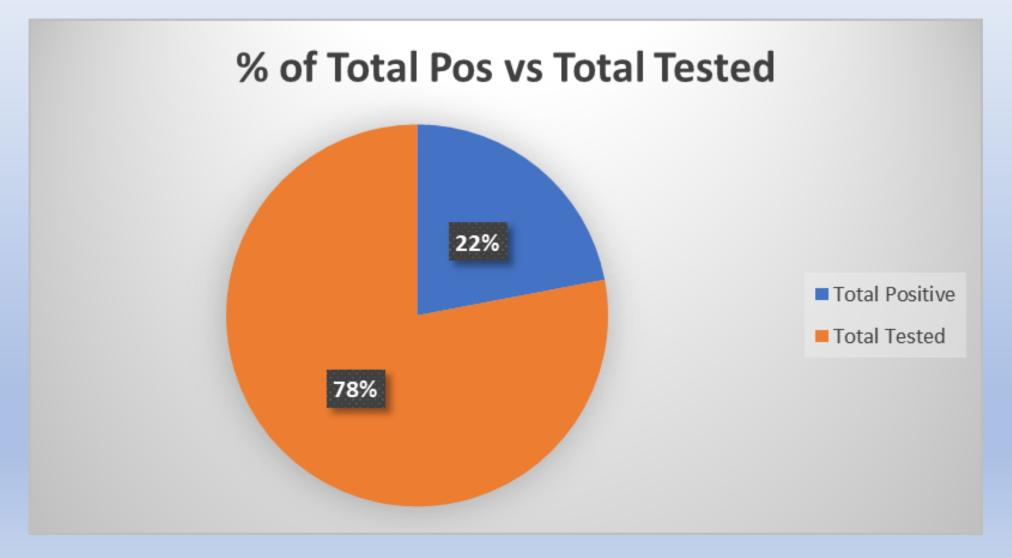
Total Positive Tests vs. Total Tested in MA



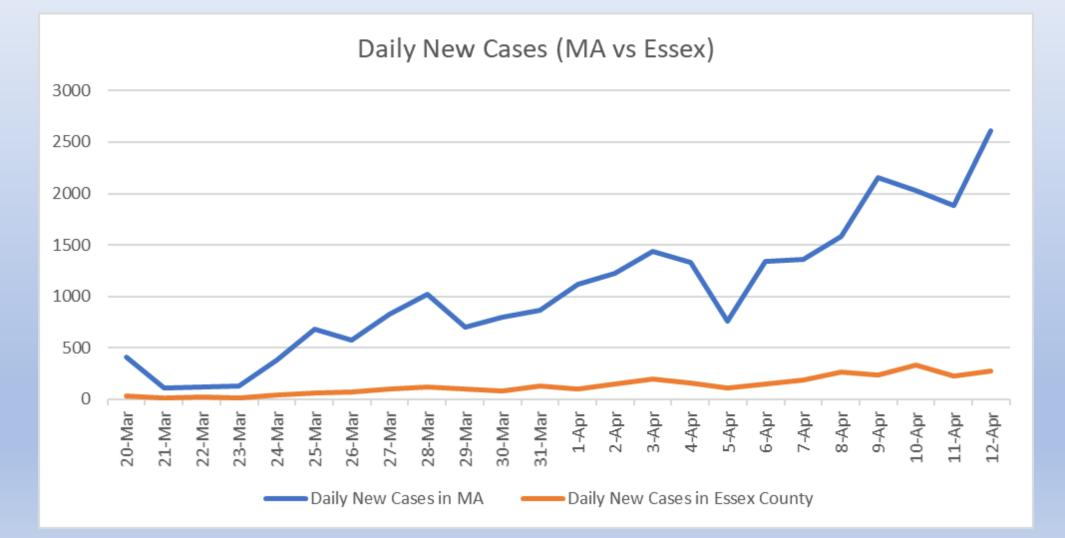
Daily Positive Tests, Massachusetts



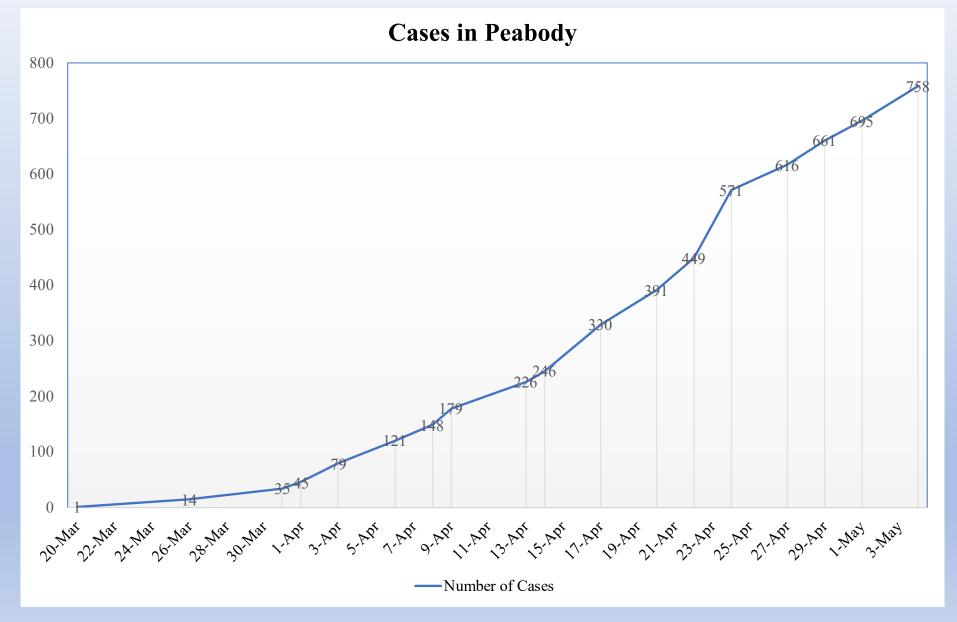
Testing Results, Massachusetts



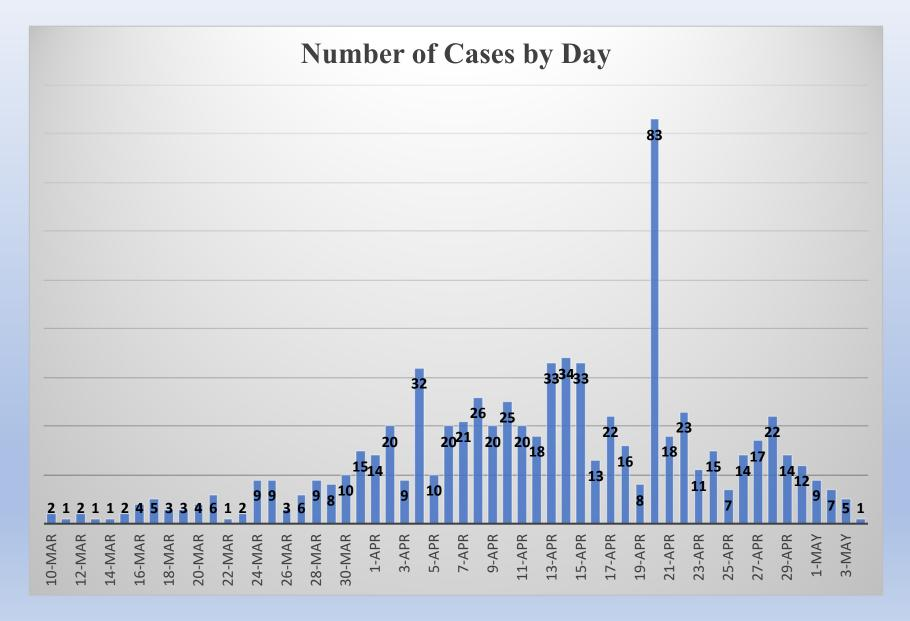
Daily new cases – MA vs. Essex County



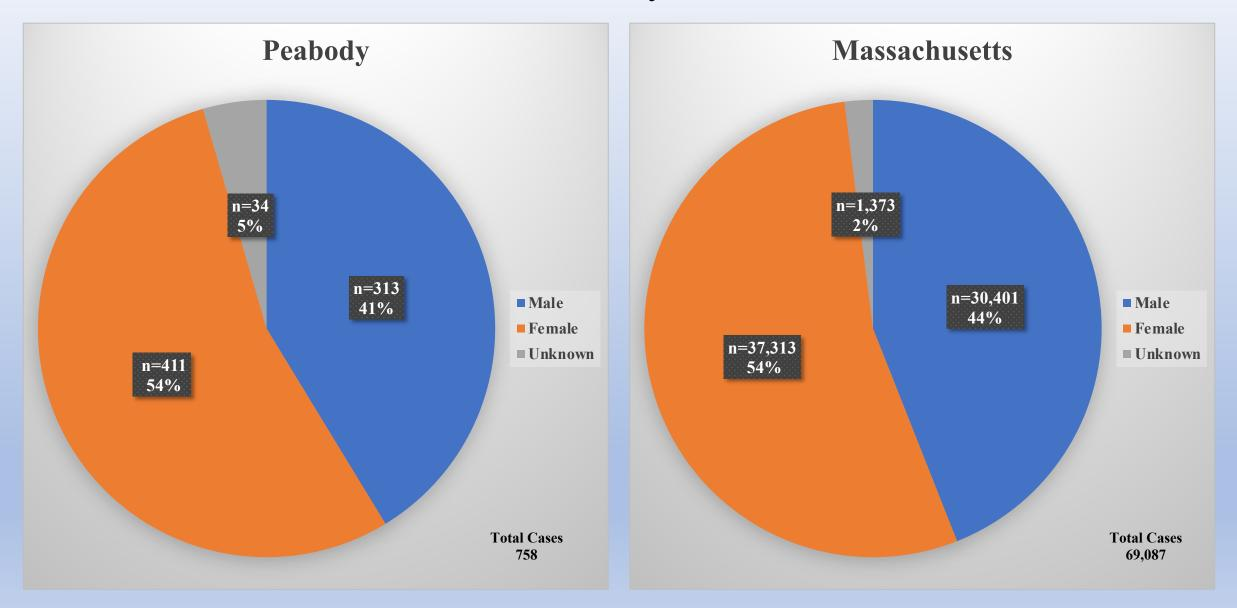
COVID-19 - Number of Cases - 5/4/20



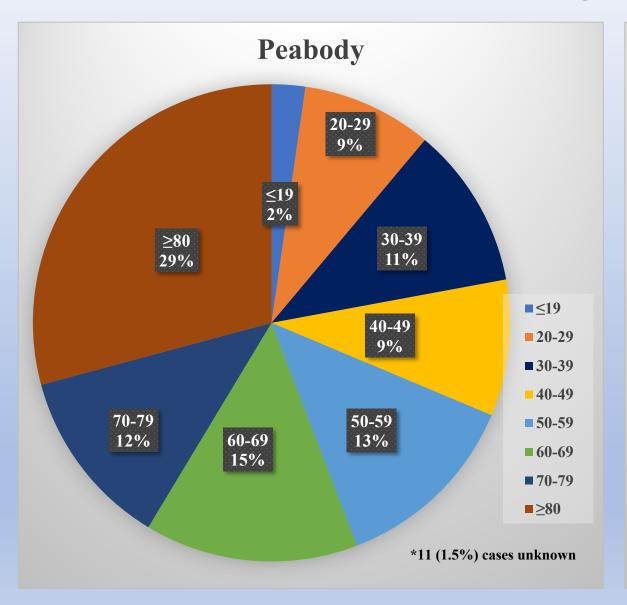
Peabody COVID-19 – Cases by Day – 5/4/20

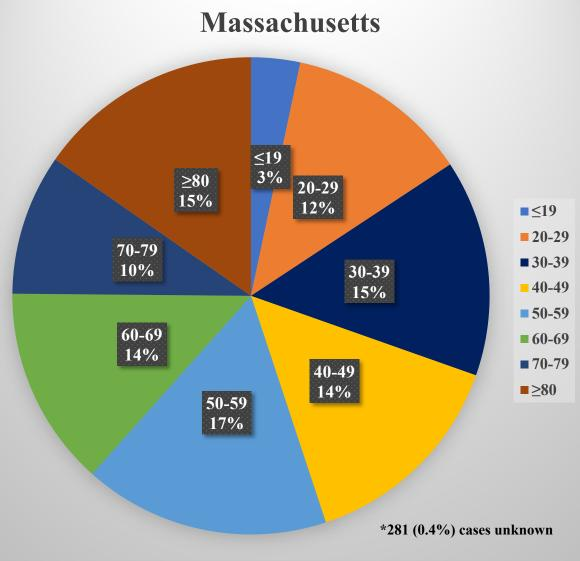


COVID-19 – Cases by Gender – 5/4/20

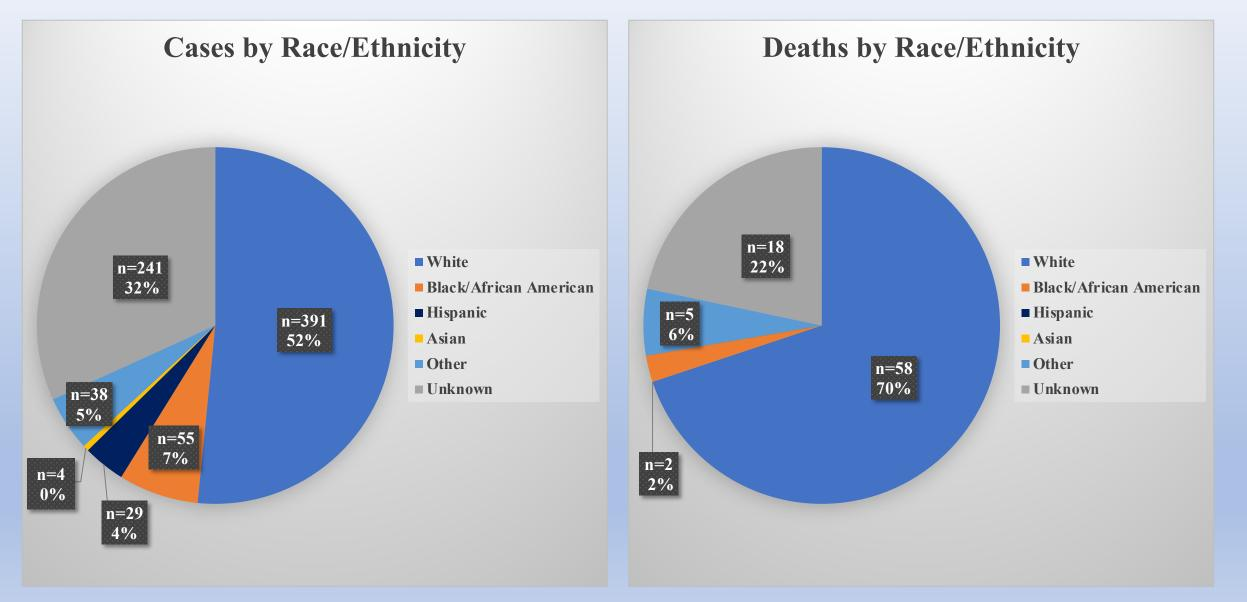


COVID-19 – Age in Years – 5/4/20

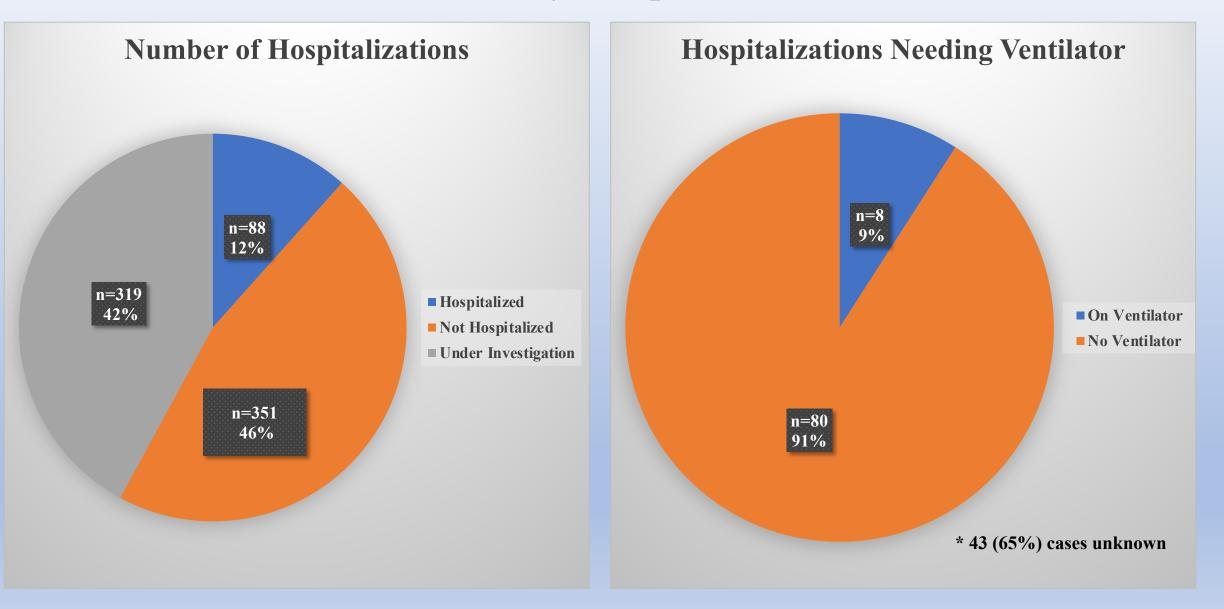




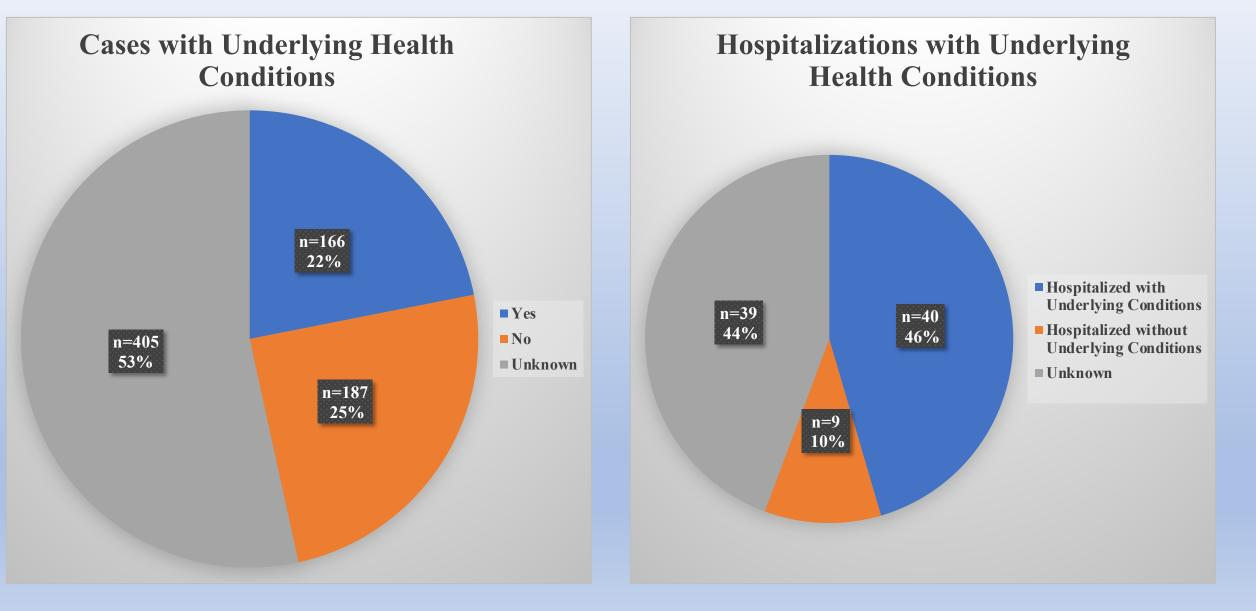
Peabody COVID-19 – Cases by Race/Ethnicity – 5/4/20



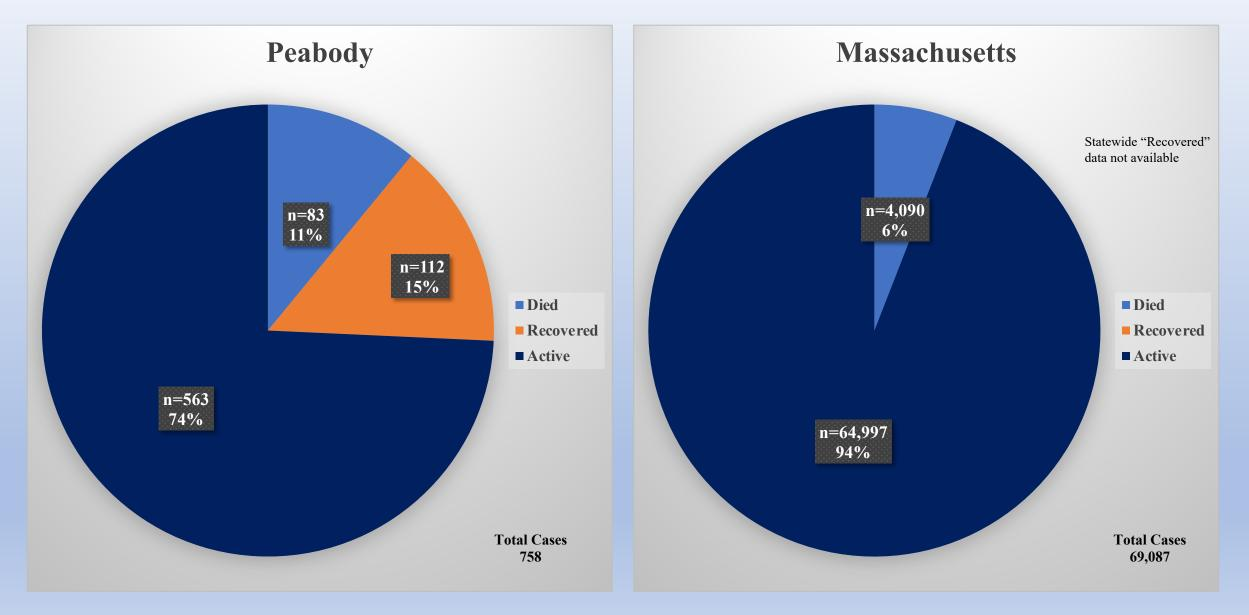
COVID-19 – Peabody Hospitalizations – 5/4/20



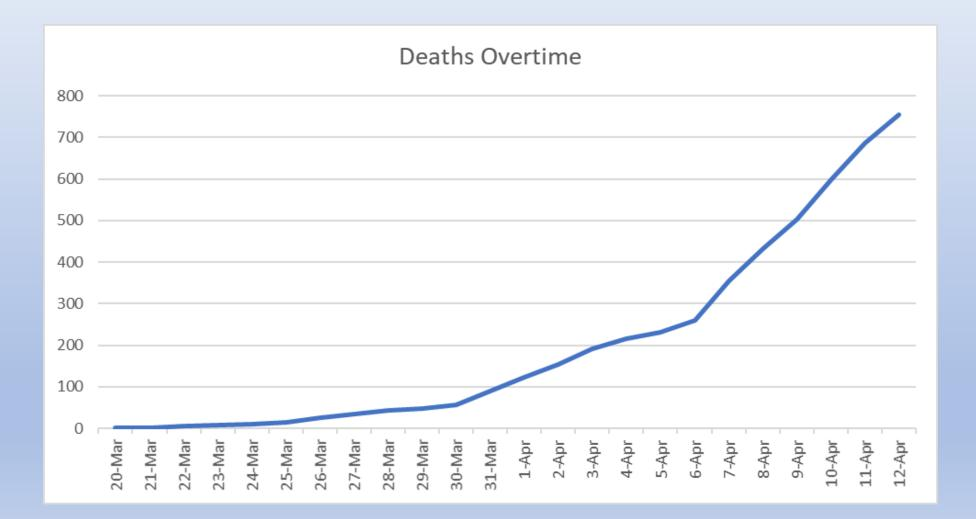
Peabody COVID-19 – Underlying Health Conditions – 5/4/20



COVID-19 - Cases - 5/4/20



Massachusetts COVID Deaths



Demographics				
Sex	Race	Age	Preexisting Conditions	Hospitalized
Female	Other	90s	Unknown	Yes
Female	Other	70s	Unknown	Yes
Male	White	80s	Unknown	Yes
Male	White	80s	Yes	Yes
Female	White	60s	Yes	No
Male	White	80s	Yes	Yes
Female	Unknown	80s	Unknown	Yes
Male	White	70s	Unknown	No
Female	White	80s	Unknown	Yes
Male	White	90s	Yes	No
Female	White	90s	Yes	No
Female	Black/African American	80s	Yes	Yes
Female	White	80s	Unknown	Unknown
Female	White	80s	Yes	No
Male	White	90s	Yes	No
Female	White	80s	Unknown	Yes
Female	White	80s	Yes	No

Demographics Continued				
Sex	Race	Age	Preexisting Conditions	Hospitalized
Female	White	90s	Unknown	No
Male	White	90s	Yes	No
Male	White	80s	Yes	Yes
Female	White	90s	Unknown	Unknown
Male	Unknown	80s	Unknown	Unknown
Female	Black/African American	80s	Yes	No
Female	Other	90s	Unknown	Yes
Female	White	70s	Yes	Yes
Female	White	70s	Unknown	Yes
Male	Unknown	90s	Unknown	Yes
Male	White	90s	Unknown	Unknown
Female	White	80s	Yes	Unknown
Female	White	90s	Yes	Unknown
Male	Other	80s	Yes	Yes
Female	White	80s	Yes	No
Female	White	80s	Unknown	No
Female	White	100s	Yes	Unknown

Demographics Continued				
Sex	Race	Age	Preexisting Conditions	Hospitalized
Female	Unknown	90s	No	No
Female	Unknown	80s	Unknown	Unknown
Male	White	80s	Yes	Unknown
Male	White	70s	Yes	Yes
Female	White	70s	Yes	No
Male	White	60s	Yes	No
Female	White	80s	Unknown	Unknown
Female	White	80s	Yes	No
Male	White	50s	Yes	No
Male	Other	80s	Unknown	Yes
Male	White	60s	Yes	Yes
Female	Unknown	80s	Unknown	Unknown
Male	White	90s	Unknown	Unknown
Male	Unknown	90s	Yes	Yes
Male	White	70s	Unknown	Yes
Female	White	90s	Unknown	No
Female	White	90s	Yes	Yes

Demographics Continued				
Sex	Race	Age	Preexisting Conditions	Hospitalized
Female	Unknown	80s	Unknown	No
Male	White	90s	Yes	No
Female	Unknown	80s	Unknown	Unknown
Female	Unknown	80s	Unknown	No
Female	Unknown	80s	Unknown	Yes
Female	White	90s	Yes	Yes
Female	White	70s	Unknown	Yes
Female	White	90s	Unknown	Unknown
Male	White	80s	Unknown	Unknown
Female	Unknown	90s	Unknown	Unknown
Male	White	80s	Yes	Yes
Male	White	80s	Yes	Unknown
Unknown	Unknown	80s	Unknown	Unknown
Female	White	90s	Yes	Yes
Male	White	70s	Yes	Yes
Female	White	90s	Yes	No
Unknown	Unknown	90s	Unknown	No

Demographics Continued				
Sex	Race	Age	Preexisting Conditions	Hospitalized
Unknown	Unknown	80s	Unknown	Unknown
Female	White	70s	Unknown	Unknown
Female	White	90s	Unknown	Unknown
Female	White	90s	Unknown	Unknown
Male	White	80s	Yes	Yes
Female	White	80s	Yes	Unknown
Female	White	80s	Unknown	Unknown
Female	White	80s	Unknown	Unknown
Female	White	80s	Unknown	Unknown
Male	White	90s	Yes	Unknown
Female	Unknown	70s	Yes	Unknown
Unknown	Unknown	80s	Unknown	No
Female	Unknown	90s	Unknown	Unknown
Female	White	60s	Yes	Yes
Male	White	40s	Unknown	Yes